

# Conditional Responses of Benthic Communities to Interference from an Intertidal Bivalve

Carl Van Colen<sup>1\*</sup>, Simon F. Thrush<sup>2,3</sup>, Magda Vincx<sup>1</sup>, Tom Ysebaert<sup>4</sup>

**1** Ghent University, Department of Biology, Marine Biology Research Group, Ghent, Belgium, **2** National Institute of Water and Atmospheric Research, Hamilton, New Zealand, **3** University of Auckland, School of Environment, Auckland, New Zealand, **4** Netherlands Institute for Sea Research (NIOZ-Yerseke), Yerseke, The Netherlands

## Abstract

Habitat-modifying organisms that impact other organisms and local functioning are important in determining ecosystem resilience. However, it is often unclear how the outcome of interactions performed by key species varies depending on the spatial and temporal disturbance context which makes the prediction of disturbance-driven regime shifts difficult. We investigated the strength and generality of effects of the filter feeding cockle *Cerastoderma edule* on its ambient intertidal benthic physical and biological environment. By comparing the magnitude of the effect of experimental cockle removal between a non-cohesive and a sheltered cohesive sediment in two different periods of the year, we show that the outcome of cockle interference effects relates to differences in physical disturbance, and to temporal changes in suspended sediment load and ontogenetic changes in organism traits. Interference effects were only present in the cohesive sediments, though the effects varied seasonally. Cockle presence decreased only the density of surface-dwelling species suggesting that interference effects were particularly mediated by bioturbation of the surface sediments. Furthermore, density reductions in the presence of cockles were most pronounced during the season when larvae and juveniles were present, suggesting that these life history stages are most vulnerable to interference competition. We further illustrate that cockles may enhance benthic microalgal biomass, most likely through the reduction of surface-dwelling grazing species, especially in periods with high sediment load and supposedly also high bioturbation rates. Our results emphasize that the physical disturbance of the sediment may obliterate biotic interactions, and that temporal changes in environmental stressors, such as suspended sediments, may affect the outcome of key species interference effects at the local scale. Consequently, natural processes and anthropogenic activities that change bed shear stress and sediment dynamics in coastal soft-sediment systems will affect cockle-mediated influences on ecosystem properties and therefore the resilience of these systems to environmental change.

**Citation:** Van Colen C, Thrush SF, Vincx M, Ysebaert T (2013) Conditional Responses of Benthic Communities to Interference from an Intertidal Bivalve. PLoS ONE 8(6): e65861. doi:10.1371/journal.pone.0065861

**Editor:** Philippe Archambault, Université du Québec à Rimouski, Canada

**Received:** November 22, 2012; **Accepted:** April 28, 2013; **Published:** June 18, 2013

**Copyright:** © 2013 Van Colen et al. This is an open-access article distributed under the terms of the Creative Commons Attribution License, which permits unrestricted use, distribution, and reproduction in any medium, provided the original author and source are credited.

**Funding:** CVC is a postdoctoral fellow of the Flemish Fund for Scientific Research FWO (FWO-1.2.380.11.N.00). Additional financial support for this study came from the special research fund of Ghent University through project BOF-GOA 01GA1911W and a Marie Curie International Fellowship to SFT (FP7-PEOPLE-2007-4-2-IIF-ENV221065). The funders had no role in study design, data collection and analysis, decision to publish, or preparation of the manuscript.

**Competing Interests:** The authors have declared that no competing interests exist.

\* E-mail: carl.vancolen@ugent.be

## Introduction

Coastal soft-sediment habitats such as estuarine tidal flats represent some of our most valued ecosystems and are characterized by a high biomass of invertebrate benthic organisms that sustain coastal foodwebs [1,2]. However, these productive systems increasingly experience disturbances with the expanding human population and exploitation of coastal areas [3,4]. For example, changes in sedimentation regimes and water-borne suspended sediment concentrations (SSC) are associated with changes in land-use and engineering activities in the coastal zone, and increased rates of sediment loading adversely affect coastal soft-sediment ecosystem biodiversity and ecological value [5]. Suspended sediments may deposit or remain suspended depending on the physical forces associated with waves and currents, which may vary spatially and temporally and hence affect the balance between deposition and (re)suspension. Nevertheless, both processes influence sediment community composition and functioning. Numerous studies illustrate that terrigenous sediment deposition affects

coastal soft-sediment community composition, dynamics, species behavior and ecosystem functioning [6,7,8]. Furthermore, suspended sediments decrease the fitness of filter feeding organisms directly by decreasing filtration rate and absorption efficiency that reduces net energy intake [9], and indirectly by increasing turbidity and hence decreasing water column primary production, i.e. food resource availability. Moreover, changes in sediment dynamics that impact the condition and behavior of key species that are involved in maintaining ecosystem resilience, such as habitat-modifying or ecosystem engineering organisms, *sensu* Jones et al. [10], e.g. [11], have the potential to shift the interactions within an ecosystem [12], thereby altering ecosystem stability. This is likely to have far-reaching consequences since the resilience of ecosystems represents an insurance against potentially adverse changes in the delivery of ecosystem goods and services.

In general, experimental field studies indicate strong context-dependency in the strength of ecosystem engineering effects mediated by environmental setting. For example, Norkko et al. [13] illustrate that facilitation strength of a filter feeding bivalve on

benthic communities decreased with increased suspended sediment concentration in the water column, while Thrush et al. [14] indicate that the negative effects of a deposit feeding bivalve on juvenile bivalves increased with hydrodynamic stress. In addition, the magnitude of effects may also depend on the local community composition and the strength of specific species interactions. For example, species living in the upper few centimeters of the sediment are particularly affected by sediment erosion [15] and organisms that affect sediment erodibility may therefore particularly affect survival and distribution of juveniles which are unable to burrow deep, thereby compromising natural demographic population processes. The examples above highlight the importance of integrating spatio-temporal dependency in experimental designs to investigate how stressor-mediated changes in behavior of habitat-modifying organisms affect ecosystem properties.

The filter feeding cockle *Cerastoderma edule* (Mollusca: Pelecypoda) lives buried in the top few centimeters of coastal sediments where it can occur in densities  $>1000 \text{ ind.m}^{-2}$  [16,17]. Field observations indicate a shift towards a less diverse assemblage dominated by deep-living species where *C. edule* is abundant [18]. This species modifies its habitat by altering nutrient processing, depleting the water column of food and larvae, and by changing composition and resuspension of the sediment via vertical and horizontal movements, namely shaking and valve clapping [19–21]. Furthermore, mesocosm experiments reveal that enhanced suspended sediments may affect the outcome of cockle interactions within the ecosystem because suspended sediments stimulate shell shaking and valve clapping [22] with implications for biodiversity and ecosystem functioning (e.g. interference competition and sediment resuspension). Consequently, *C. edule* can be viewed within a network of direct and indirect interactions that support ecosystem functioning and biodiversity which are mediated by bio-physical processes that define intrinsic ecological dynamics.

There is growing evidence that interactions between the impact of stressors and key species-mediated ecological dynamics can initiate threshold responses and increase the risk of a regime shift ([23] and references therein). Consequently, gaining insights in stressor-mediated outcomes of ecosystem engineering interactions will contribute to a better assessment of the stability of functioning in soft-sedimentary habitats that are subject to environmental change, i.e. resilience. This study investigated the strength and generality of the effects of *C. edule* on its intertidal physical and biological environment and contrasted these effects between two different environmental settings. We compared the magnitude of the effect of experimental cockle removal between cohesive and non-cohesive sediments during the recruitment and post-recruitment period of the same year. Comparing the outcome of cockle interference between a strongly physically stressed non-cohesive sediment versus a more stable cohesive sediment should enable interpretation of the importance of environmental physical forcing and differences in community composition in determining cockle effects. Inclusion of temporal variability in the study design allows the assessment of effects on temporally available juveniles, and the importance of temporal changes in suspended sediment concentrations in governing cockle interference effects. We expected that cockle effects on sediment physical and biological properties would be most pronounced in periods when juvenile organisms are present and suspended sediment concentrations are highest, though physical disturbance of the sediment bed resulting from hydrodynamic forces may overwhelm local interference effects.

## Materials and Methods

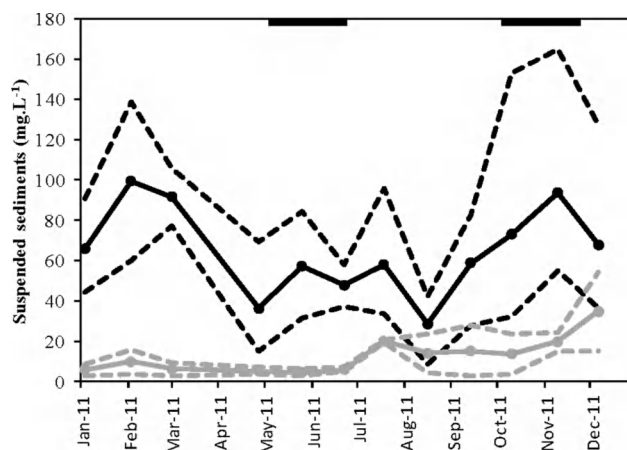
### Study sites: physical conditions and ambient cockle populations

Cockle densities were manipulated in 2011 at two study sites, which are characterized by contrasting physical and biological properties (see results and below). One study site was located in the mid-intertidal zone of the Paulinaschor, in the Westerschelde estuary, whereas the other study site was located in the mid-intertidal zone of the tidal flat near Viane in the Oosterschelde estuary (Figure S1 in File S1). Emersion time at both study sites varied between 50–60%, but the study site at Viane was more exposed to the predominant southwestern winds and experienced higher tidal current velocities ( $30\text{--}40 \text{ cm.s}^{-1}$ ) than the study site at Paulinaschor ( $20\text{--}25 \text{ cm.s}^{-1}$ ). Suspended sediment concentrations (SSC) were higher at Paulinaschor ( $8.56\text{--}165 \text{ mg.L}^{-1}$ ), then at Viane ( $2.71\text{--}54.1 \text{ mg.L}^{-1}$ ) over the course of the experiment. In general, SSC was about twice as high in autumn and winter than in spring and summer at both study sites (Figure 1). Sediment at Paulinaschor was cohesive and consisted predominantly of silt (median grain size =  $49.4 \mu\text{m}$ ), whereas sediment at Viane was non-cohesive consisting predominantly of fine and medium sand (median grain size =  $184.9 \mu\text{m}$ ). In addition, the non-cohesive sediment contained less pore water and lower organic matter derived from primary production, i.e. chloroplastic photopigment equivalents (CPE) (Figure 2). Study sites are further referred to as cohesive site (Paulinaschor) and non-cohesive site (Viane).

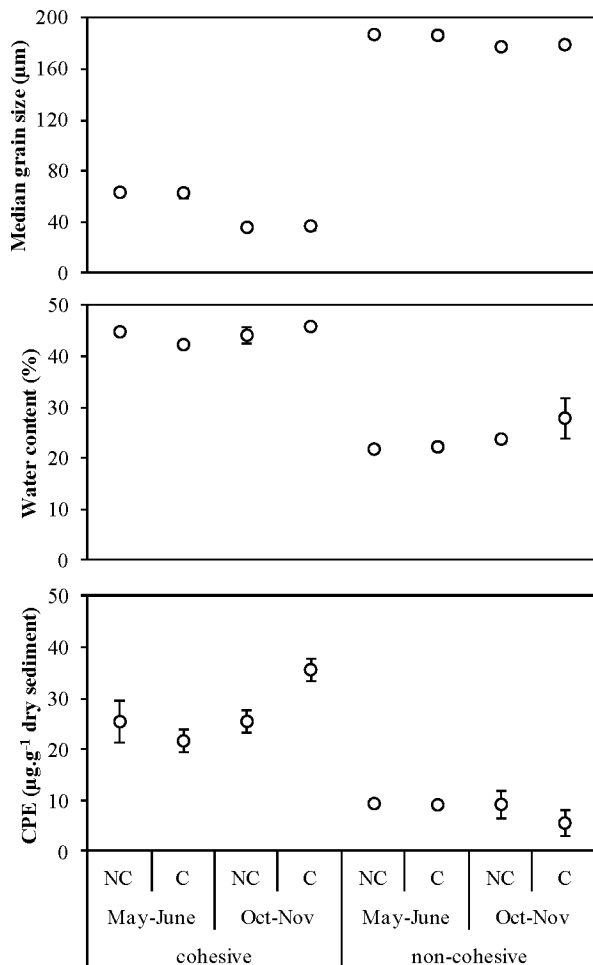
The adult cockle population in 2011 consisted of two cohorts (recruited in 2009 and 2010) at both sites. Average adult density was  $16.9 \pm 1.6 \text{ SE ind.}0.25 \text{ m}^{-2}$  at the non-cohesive site and  $18.0 \pm 7.5 \text{ ind.}0.25 \text{ m}^{-2}$  at the cohesive site.

### Experimental design and sample processing

Four paired  $0.5 \text{ m} \times 0.5 \text{ m}$  (i.e.  $0.25 \text{ m}^2$ ) experimental plots were selected along a 25 m transect which was randomly placed parallel to the tide line in the mid intertidal zone of both study sites.



**Figure 1. Temporal variation in suspended sediment concentration (SSC) at both study sites in 2011.** Black bars indicate the two experimental periods. SSC were retrieved from the public url: [www.waterbase.nl](http://www.waterbase.nl). SSC at Paulina (black lines) was calculated as the average value from recordings at Terneuzen, Vlissingen and Hansweert, whereas SSC at Viane (grey lines) was calculated as the average value from recordings at Zijpe and Wissenkerke; see Figure S1 in File S1 for indication of sampling locations. Solid lines indicate average concentrations, dashed lines the minimum and maximum concentration recorded at a sampling location.  
doi:10.1371/journal.pone.0065861.g001



**Figure 2. Spatio-temporal effects of cockle treatment on physical sediment properties.** Sediment median grain size, water content, and chloroplastic photopigment equivalent (CPE) concentration, shown as mean  $\pm$  SE for plots without (NC) and with (C) cockles in the two contrasting sediments during both experimental trials, i.e. during recruitment (May–June) and post-recruitment (October–November). doi:10.1371/journal.pone.0065861.g002

Distances between pairs of plots was 5 m. Cockle densities were manipulated by incubating each plot for 10 days under a nylon 1 mm mesh-sized net, that was placed flush with the sediment surface, using metal frames. This technique chased cockles to the sediment surface so that they could easily and effectively be removed. During the same low tide, 17 adult alive cockles (i.e. average ambient adult density) that were collected at the study site were added into one randomly assigned plot per pair, yielding one plot with cockles (C) and one plot without cockles (NC) per pair. Cockles were added using a 0.5×0.5 m frame with 25 10×10 cm quadrats, ensuring a homogenous distribution of the study organisms at the start of the experiment. We performed the experiment in two different periods of the year; i.e. during recruitment (May–June, frame deployment on April 18<sup>th</sup> and 19<sup>th</sup>) and post-recruitment (October–November, frame deployment on September 22<sup>nd</sup> and 23<sup>th</sup>) at both study sites [24,25]. The average size of added cockles was  $28.9 \pm 0.1$  SE mm at the non-cohesive site for the trial during the recruitment period, and  $28.0 \pm 0.1$  SE mm for the post-recruitment trial. At the cohesive site, the size of

added cockles was  $28.6 \pm 0.1$  SE mm for the trial during recruitment, and  $29.4 \pm 0.1$  SE mm for the post-recruitment trial.

Two days after removal of the frames, we collected samples in the outer rim of each NC plot and from the adjacent ambient unmanipulated sediment to assess potential artifacts on sediment physical and biological properties associated with deployment of the frames and nets. Deployment of frames did not significantly influenced sediment particle size, water content, redox potential discontinuity layer depth, and macrofauna community composition (except adult cockles) during both study periods at both sites, though CPE was slightly lower in the plots as compared to the ambient sediment at the start of the post-recruitment trial, i.e. respectively  $-6.9 \mu\text{g.g}^{-1}$  and  $-1.9 \mu\text{g.g}^{-1}$  at the cohesive and the non-cohesive site (Table S1 in File S1).

Cockle effects on sediment physical and biological properties, and the number of adult cockles present in the plots, were determined after six weeks. The number of adult cockles was assessed by sieving the inner 30 cm diameter of each plot. Adult cockle densities in the inner 30 cm diameter of the C plots after six weeks was, on average, respectively 4.8 and 5.0 during the recruitment trial and the post-recruitment trial in the non-cohesive sediments, and respectively 3.8 and 4.0 in the cohesive sediments during the recruitment and post-recruitment trial. Cockle densities thus equaled 13–17 individuals per C plot across all treatments and trials, while only one adult cockle was found in all NC plots. Cockle effects on benthic communities were determined from three 10 cm (i.d.) perspex corers that were randomly collected to a depth of 10 cm in the inner 30 cm diameter of each C and NC plot. These samples were pooled and fixed on a neutralized 8% formaldehyde-tapwater solution. Subsequently, samples were sieved over a 1 mm mesh in the laboratory, and the organism retained on the sieve were counted and identified to the lowest possible taxonomic level. Similarly, we collected three 3.2 cm (i.d.) perspex corers to a depth of 5 cm from the inner 30 cm of each plot in order to quantify sediment properties. From each corer we stored the upper 0.5 cm of sediment on dry ice and at  $-20^\circ\text{C}$  (for sediment composition and water content, two samples) and  $-80^\circ\text{C}$  (for CPE concentrations, one sample) upon arrival in the laboratory awaiting further processing. Samples were weighed wet, lyophilized in the dark and weighed again to yield absolute water content (%). Sediment composition was determined from the dry sediment using Malvern laser diffraction and CPE, i.e. sum of chlorophyll a and its degradation products (phaeopigments), was determined following Jeffrey et al. [26] using HPLC of the supernatant that was extracted from the freeze-dried sediment by adding 10 ml 90% acetone.

### Data analysis

Two-way Analysis of Similarities [27] was used to compare community composition between study sites and experimental trials, using the samples from the ambient sediment that were collected two days after removal of the frames.

We compared the magnitude of the effect of cockle presence (C) versus experimental cockle removal (NC) in two contrasting sediment types. Given the general higher variability in non-cohesive sediments and the difference in dominant species presence between both sediment types, we analyzed the effects of cockle interference using a two-way factorial generalized linear model for each sediment type separately. This model included the fixed factors Cockle (present, removed) and Timing (recruitment, post-recruitment period), as timing of the experiment was deliberately chosen to represent seasonal changes in SSC and presence of juveniles which may affect the outcome of cockle interference on sediment properties. Gamma error structures,

using a log-link function were used for models of total density and species density, while normal error structures were used for general community attributes (species richness, Pielou's evenness, and Simpson's index of diversity) and physical sediment properties. Densities are expressed as individuals per  $0.024 \text{ m}^{-2}$ , i.e. the total surface of the three pooled corers. We removed typical meio-, hyper- and epifaunal taxa from the biotic dataset since these organisms were not sampled qualitatively.  $\text{Log}_e$  transformation was applied to meet the assumption of within group variance homogeneity (Levene test), if needed. Alternatively, if  $\text{Log}_e$  transformation was not successful in producing homogeneity of variance, we conducted two-way factorial permutational analysis of variance after data similarities were calculated using Euclidean distances, and checked for multivariate dispersion [28]. We assessed cockle effects on the density of the five most dominant species from each site, which comprised 91 and 71% of the total density at the cohesive and non-cohesive site, respectively. Since we expected that surface-dwelling organisms that feed on the surface sediment and that have rather limited dispersal capacities during their adult life stage would be particularly influenced by cockles, we additionally analyzed cockle effects on the diversity and density of this pool of organisms separately. These surface deposit feeders that have limited dispersal capacities as compared to the highly mobile amphipods are further referred to as LDSDF.

## Results

### Species assemblage of non-cohesive and cohesive sediments

Benthic community composition differed significantly among study sites and over time (ANOSIM, site  $R = 0.995$ ,  $p < 0.001$ ; time  $R = 0.289$ ,  $p = 0.003$ ). Overall, Polychaeta (4 species), and Crustacea (3 species) comprised 88% of the individuals present at the non-cohesive study site, while Polychaeta (8 species) and Oligochaeta spp. were the most dominant taxa at the cohesive study site comprising, respectively, 88 and 7% of the total number of individuals. At the cohesive site, LDSDF comprised 86% of the total community, while only 59% of the organisms were LDSDF at the non-cohesive site.

During both trials, a higher total density and species richness were present in the cohesive sediments, but total community diversity and evenness was higher in the non-cohesive sediments (Figure 3, a–d). Similarly, LDSDF species richness and total density were higher in the non-cohesive sediments, while LDSDF evenness was higher during both trials, and LDSDF diversity was higher during in May–June, in the non-cohesive sediments (Figure 3, e–f). The five most dominant species at the cohesive site were the LDSDF *Aphelochaeta marioni*, *Pygospio elegans* and juvenile recruits of *Macoma balthica*, and the subsurface deposit feeding species *Heteromastus filiformis* and Oligochaeta spp. In contrast, the LDSDF species *Scoloplos armiger* and *Pygospio elegans*, the mobile species *Hydrobia ulvae* and *Urothoe poseidonis*, and the filter feeding recruits of *C. edule* were the most dominant species at the non-cohesive site.

### Cockle effects in cohesive sediments

Median grain size decreased during the post-recruitment trial, independent of cockle treatment (Figure 2). Cockles significantly affected physical and biological sediment properties, though the effects often varied temporally. Cockle presence significantly enhanced CPE during the post-recruitment trial in October–November (Figure 2) (Table S2 in File S1). Furthermore, total macrobenthos and LDSDF density was reduced when cockles were present, though this decrease was more pronounced during

the recruitment trial in May–June (Figure 3). Cockle presence significantly decreased the density of *A. marioni*, *P. elegans* and juveniles of *M. balthica* during at least one of the trials (Table S2 in File S1). Density of *A. marioni* was reduced by 35% during the recruitment trial, while density of *M. balthica* recruits was reduced by 65% during the post-recruitment trial (Figure 4). The density of *P. elegans* was, on average, reduced by 45% in May–June and by 51% in October–November. No detectable effects were apparent for Oligochaeta spp. and *H. filiformis*. Diversity and evenness of the LDSDF community was lowest in the C plots at the end of the post-recruitment trial (Figure 3).

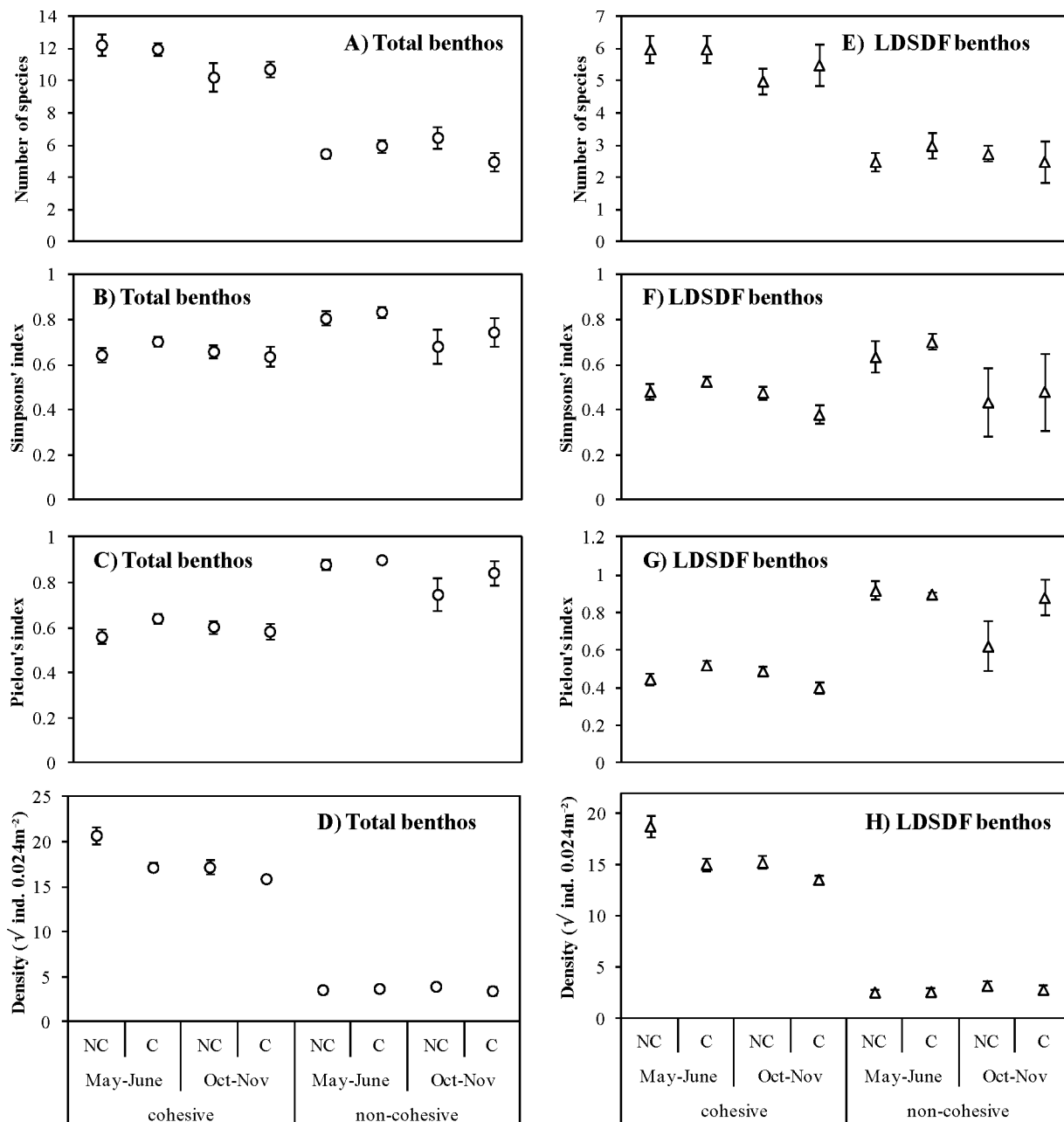
### Cockle effects in non-cohesive sediments

None of the measured physical and biological sediment properties was significantly influenced by the cockle treatment in the non-cohesive sediments (Table S3 in File S1). However, some sediment properties revealed significant temporal variation, independent of cockle presence. Similar to the cohesive sediments, median grain size decreased during the post-recruitment trial (Figure 2). In general, the density of the most dominant species was lower during the post-recruitment trial in October–November, except for *Hydrobia ulvae* (Figure 4). The latter species was absent in May–June, but was the most dominant member of the community in October–November. However, these changes in species density did not significantly affect overall and LDSDF community density, diversity and evenness.

## Discussion

We have examined the generality of the interaction between a filter feeding infaunal bivalve, *C. edule*, and its ambient biotic and physical environment. By manipulating cockle densities in two contrasting sediment types (i.e. a sheltered cohesive tidal flat *vs.* a physically stressed non-cohesive tidal flat) in two different periods (i.e. during recruitment and post-recruitment phase) we were able to relate the significance of cockle effects to physical disturbance, and to temporal changes in the presence of species life stages and likely changes in cockle behavior.

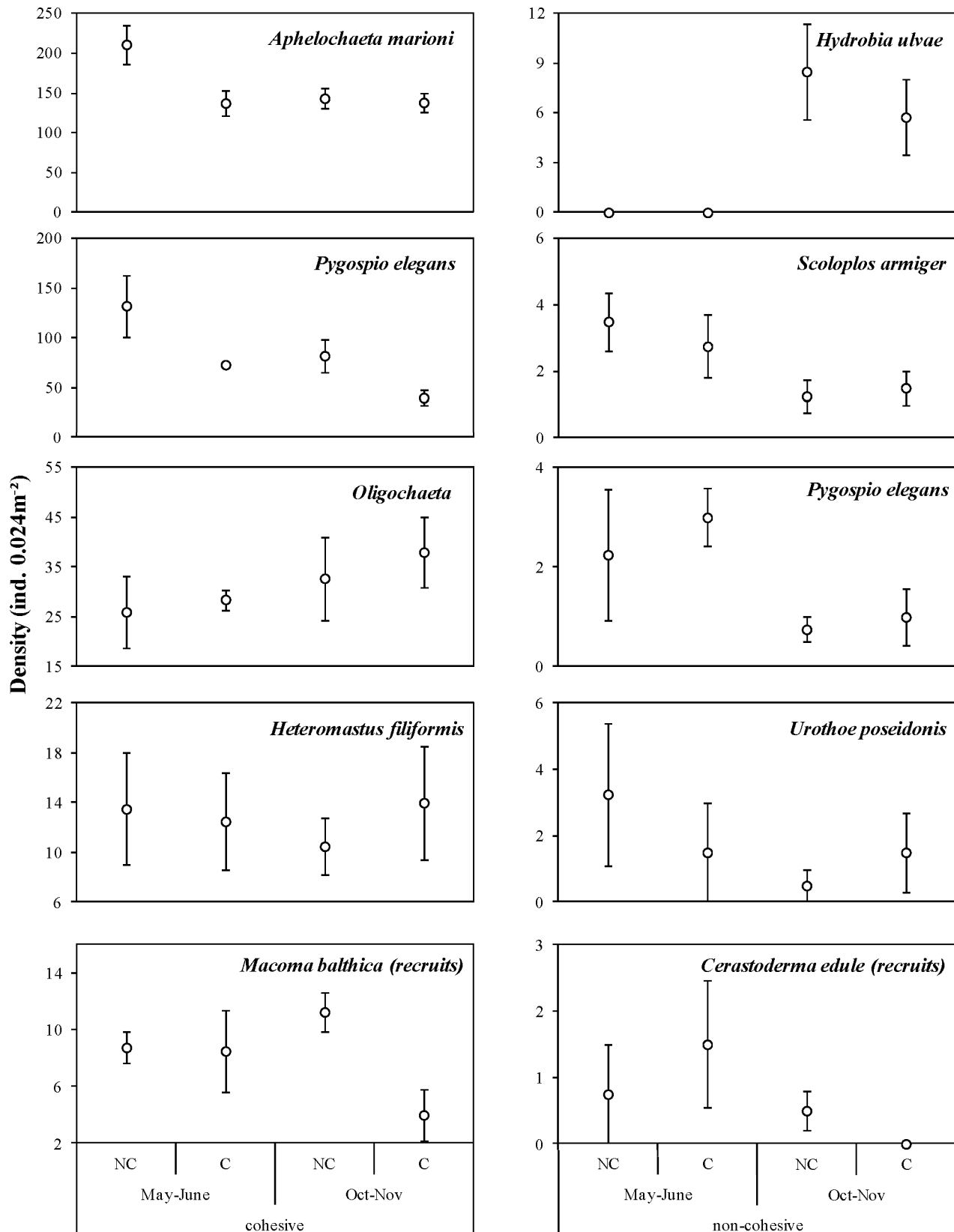
Firstly, we demonstrate the temporal dependence of the strength and outcome of cockle effects on physical and biological sediment properties. We suggest two aspects as being governing drivers of the observed temporal effect: (1) species-specific life-stage dependent vulnerability to cockle interference, and (2) changing cockle behavior associated with increasing SSC. We found reduced densities of the dominant surface-dwelling species when cockles were present in the cohesive sediments. Lower densities may have resulted from both direct interference competition and active post-settlement dispersal [29,30]. The absence of an effect of cockle removal on the subsurface-dwelling Oligochaeta spp. and *H. filiformis* suggests that cockle effects on benthic communities in cohesive sediments are mainly mediated by interference effects of cockle bioturbation in the surface sediment layer. Furthermore, densities of the LDSDF *A. marioni* and *P. elegans* were numerically less reduced in the C plots during the post-recruitment trial, than during the recruitment trial which suggests that larvae and recently recruited juveniles of these species are more vulnerable to cockle interference as compared to 4–5 months old juveniles. This is particularly clear for *A. marioni* which was reduced by 35% during the recruitment trial, while the population density of this species was not affected by cockle presence or removal during the post-recruitment trial. This species has a direct larval benthic development ([www.marlin.ac.uk](http://www.marlin.ac.uk)) and is thus potentially highly vulnerable to disturbance of the sediment during its larval stage. Average suspended sediment concentrations increased at the



**Figure 3. Spatio-temporal effects of cockle treatment on biological sediment properties.** Species richness, diversity, evenness and total density for the total community (A–D) and the less-mobile surface deposit feeders (LDSDF, E–H); shown as mean  $\pm$  SE for plots without (NC) and with (C) cockles in the two contrasting sediments during both experimental trials, i.e. during recruitment (May–June) and post-recruitment (October–November). Note that presented densities are square root transformed. doi:10.1371/journal.pone.0065861.g003

cohesive study site from 47.8–57.3 mg.L<sup>-1</sup> in May–June to 73.3–93.9 mg.L<sup>-1</sup> in October–November (i.e. post-recruitment), with a recorded maximum concentration of 165.0 mg.L<sup>-1</sup> in November. This is a yearly phenomenon [31,32] and is most likely associated with enhanced rainfall and associated soil erosion in the Sheldt catchment area in this period of the year [32]. Ciutat et al. [22] empirically demonstrated that *C. edule* increases its frequency of valve clapping with increasing SSC in order to eject excess sediments from its mantle cavity. This behavior generally increases linearly with the increase in SSC until  $\sim 300$  mg.L<sup>-1</sup> [22]. Populations of *P. elegans* and juveniles of *M. balthica* were

significantly reduced when cockles were present in the period with enhanced SSC and thus supposedly also higher cockle bioturbation rates. Both species rely substantially on microalgal carbon for their diet at Paulinaschor [18,33]. Hence, the observed higher CPE concentration in the C plots during the post-recruitment trial may therefore result from enhanced cockle bioturbation-mediated decreases in density, and thus grazing pressure, of *P. elegans* and *M. balthica*. The two numerically dominant species in the community, *A. marioni* and *P. elegans*, thus exhibited a different response to cockle presence during the post-recruitment trial in autumn. Because no species were outcompeted



**Figure 4. Temporal effects of cockle treatment on the density of the five most dominant species per study site.** Densities are shown as mean  $\pm$  SE for plots without (NC) and with (C) cockles during both experimental trials, i.e. during recruitment (May–June) and post-recruitment (October–November) in the cohesive sediments (left panel) and in the non-cohesive sediments (right panel). doi:10.1371/journal.pone.0065861.g004

by cockles (i.e. total species number remained constant in C and NC plots) but, of the two species, only *P. elegans* was inhibited by cockle presence during the post-recruitment trial, evenness and diversity decreased during this trial.

Secondly, our study demonstrates the potential for physical disturbance resulting from hydrodynamic forces to overwhelm the effects of cockles on physical and biological sediment properties. Above a threshold, physical factors are considered relatively more important than biotic interactions in mediating community organization (e.g. [34,35]). Though *C. edule* clearly has the potential to affect its physical and biological environment, we conclude that the physical disturbance of the sediment bed associated with hydrodynamic forces at the non-cohesive study site, which has consequences for organism dispersal and species population demographics [15,36], likely obliterated the ecosystem engineering of *C. edule* on the surface sediment layers. In general, differences in benthic biological community attributes and physical sediment properties were greater between the two contrasting sediment types during both experimental trials, than between when cockles were present or removed (Figures 2, 3). This illustrates that physical disturbance resulting from wave action and tidal currents is a governing process of estuarine benthic diversity and sediment properties (e.g. [18,37]). The stability of bed sediment depends on the balance between hydrodynamic forces that cause erosion and the forces within the sediment that resist it, with consolidated sediment that contain fine particles (e.g. mud, i.e. particles <63 µm) typically having a lower propensity to be eroded than unconsolidated, non-cohesive sediments (Grabowski et al. [38], and references therein).

In conclusion, our results emphasize that physical disturbance of the sediment bed due to hydrodynamic forcing, can constrain the outcome of biotic interactions at the local scale, and that temporal changes in environmental stressors, e.g. suspended sediment concentrations, may affect the outcome of key species interference effects, e.g. through changes in key species behavior and life-stage specific vulnerability to interference from bioturbation. As a consequence, the obtained results suggest that inconsistencies among previous studies that examined the effect of cockle loss or manipulated cockle densities on benthic communities (see e.g. [39–41]) may result from differences in the strength and outcome of interference effects depending on the spatial and temporal context. Experiments conducted at multiple sites and times should therefore be considered preferable in order to generalize results of how key species affect ecosystem properties [42], therewith enhancing our understanding of ecosystem resilience in the context of spatio-temporal variable stressors. Consequently, the obtained insights into the context-dependent effects of cockles on biotic and abiotic sediment properties in this study are relevant to

assess shallow coastal ecosystem stability, in particular for those systems that are subjected to changing sediment dynamics. This study illustrates that processes that alter bed shear stress and sediment load in coastal cohesive soft-sediment systems (e.g. changes in hydro-morphology, storm frequency and intensity, terrigenous sediment run-off, etc.) will affect cockle-mediated influences on ecosystem properties, impairing the resilience of ecosystem functioning.

## Supporting Information

**File S1** Figure S1, Location of the study sites (transect lines in white) in the mid intertidal zone at Paulinaschor and Viane, and locations for monthly samplings of suspended sediment concentrations (red circles) in the subtidal channel. Table S1, Three-way factorial permutational anova results of the effect of plot incubation (Factor: Location, i.e. in or out the plot) on physical (water content, chloroplastic photopigment equivalent concentrations, median grain size) and biological (community structure) sediment properties at the two sites (Factor: Site) for the two experimental trials (Factor: Trial). Boldfaced p-values indicate significant effect at  $p < 0.05$ . Table S2, Two-way factorial analysis of variance results (p-values) of the effect of cockle removal or presence (Factor: Treatment) on physical and biological sediment properties during the two experimental trials (Factor: Trial) at the cohesive study site. Boldfaced p-values indicate significant effect at  $p < 0.05$ . Table S3, Two-way factorial analysis of variance results (p-values) of the effect of cockle removal or presence (Factor: Treatment) on physical and biological sediment properties during the two experimental trials (Factor: Trial) at the non-cohesive study site. Results from permutational analysis of variance. Boldfaced p-values indicate significant effect at  $p < 0.05$ . (DOCX)

## Acknowledgments

We thank Jeroen Van Daelen, Jos Van Soelen, Douwe van den Ende, Mershad Taheri, Elisabeth Debusschere, Niels Viane, Bart Beuselinck, Anne Willems, Lander Blommaert and Eline Remue for assistance in the fieldwork. Jurgen Verstraeten is acknowledged for construction of the incubation frames and Dirk Van Gansbeke and Bart Beuselinck for execution of the physico-chemical analyses.

## Author Contributions

Conceived and designed the experiments: CVC TY SFT. Performed the experiments: CVC. Analyzed the data: CVC. Contributed reagents/materials/analysis tools: CVC MV TY. Wrote the paper: CVC SFT MV TY.

## References

- Costanza R, d'Arge R, deGroot R, Farber S, Grasso M, et al. (1997) The value of the world's ecosystem services and natural capital. *Nature* 387: 253–260.
- Snelgrove PVR (1999) Getting to the bottom of marine biodiversity: Sedimentary habitats - Ocean bottoms are the most widespread habitat on Earth and support high biodiversity and key ecosystem services. *Bioscience* 49: 129–138.
- Airoldi L, Beck MW (2007) Loss, status and trends for coastal marine habitats of Europe. *Oceanography and Marine Biology*, Vol 45 45: 345–405.4.
- Lotze HK, Lenihan HS, Bourque BJ, Bradbury RH, Cooke RG, et al. (2006) Depletion, degradation, and recovery potential of estuaries and coastal seas. *Science* 312: 1806–1809.
- Thrush SF, Hewitt JE, Cummings V, Ellis JL, Hatton C, et al. (2004) Muddy waters: elevating sediment input to coastal and estuarine habitats. *Frontiers in Ecology and the Environment* 2: 299–306.
- Rodil IF, Lohrer AM, Chiaroni LD, Hewitt JE, Thrush SF (2011) Disturbance of sandflats by thin terrigenous sediment deposits: consequences for primary production and nutrient cycling. *Ecological Applications* 21: 416–426.
- Lohrer AM, Thrush SF, Lundquist CJ, Vopel K, Hewitt JE, et al. (2006) Deposition of terrigenous sediment on subtidal marine macrobenthos: response of two contrasting community types. *Marine Ecology-Progress Series* 307: 115–125.
- Woodin SA, Wetthey DS, Hewitt JE, Thrush SF (2012) Small scale terrestrial clay deposits on intertidal sandflats: Behavioral changes and productivity reduction. *Journal of Experimental Marine Biology and Ecology* 413: 184–191.
- Navarro JM, Widdows J (1997) Feeding physiology of *Cerastoderma edule* in response to a wide range of seston concentrations. *Marine Ecology-Progress Series* 152: 175–186.
- Jones CG, Lawton JH, Shachak M (1994) Organisms as Ecosystem Engineers. *Oikos* 69: 373–386.
- Braeckman U, Van Colen C, Soetaert K, Vincx M, Vanaverbeke J (2011) Contrasting macrobenthic activities differentially affect nematode density and diversity in a shallow subtidal marine sediment. *Marine Ecology-Progress Series* 422: 179–191.

12. Thrush SF, Hewitt JE, Lohrer AM (2012) Interaction networks in coastal soft-sediments highlight the potential for change in ecological resilience. *Ecological Applications* 22: 1213–1223.
13. Norkko A, Hewitt JE, Thrush SF, Funnell GA (2006) Conditional outcomes of facilitation by a habitat-modifying subtidal bivalve. *Ecology* 87: 226–234.
14. Thrush SF, Hewitt JE, Cummings VJ, Green MO, Funnell GA, et al. (2000) The generality of field experiments: Interactions between local and broad-scale processes. *Ecology* 81: 399–415.
15. Hunt HL (2004) Transport of juvenile clams: effects of species and sediment grain size. *Journal of Experimental Marine Biology and Ecology* 312: 271–284.
16. Van Colen C, Montserrat F, Vincx M, Herman PMJ, Ysebaert T, et al. (2010) Long-term divergent tidal flat benthic community recovery following hypoxia-induced mortality. *Marine Pollution Bulletin* 60: 178–186.
17. Gam M, de Montaudouin X, Bazairi H (2010) Population dynamics and secondary production of the cockle *Cerastoderma edule*: A comparison between Merja Zerga (Moroccan Atlantic Coast) and Arcachon Bay (French Atlantic Coast). *Journal of Sea Research* 63: 191–201.
18. Van Colen C, Meulepas G, De Backer A, van der Wal D, Vincx M, et al. (2010) Diversity, trait displacements and shifts in assemblage structure of tidal flat deposit feeders along a gradient of hydrodynamic stress. *Marine Ecology Progress Series* 406: 79–89.
19. Troost K, Kamermans P, Wolff WJ (2008) Larviphagy in native bivalves and an introduced oyster. *Journal of Sea Research* 60: 157–163.
20. Rossi F, Gribsholt B, Middelburg JJ, Heip C (2008) Context-dependent effects of suspension feeding on intertidal ecosystem functioning. *Marine Ecology-Progress Series* 354: 47–57.
21. Montserrat F, Van Colen C, Provoost P, Milla M, Ponti M, et al. (2009) Sediment segregation by bioturbating bivalves. *Estuarine Coastal and Shelf Science* 83: 379–391.
22. Ciutat A, Widdows J, Pope ND (2007) Effect of *Cerastoderma edule* density on near-bed hydrodynamics and stability of cohesive muddy sediments. *Journal of Experimental Marine Biology and Ecology* 346: 114–126.
23. Thrush SF, Hewitt JE, Dayton PK, Coco G, Lohrer AM, et al. (2009) Forecasting the limits of resilience: integrating empirical research with theory. *Proceedings of the Royal Society B* 276: 3209–3217.
24. Coosen J, Seys J, Meire PM, Craymeersch JAM (1994) Effects of sedimentological and hydrodynamical changes in the intertidal areas of the Oosterschelde estuary (SW Netherlands) on distribution, density and biomass of five common macrobenthic species: *Spio martinensis* (Mesnil), *Hydrobia ulvae* (Pennant), *Arenicola marina* (L.), *Scoloplos armiger* (Muller) and *Bathyporeia* sp. *Hydrobiologia* 282/283: 235–249.
25. Van Colen C, Montserrat F, Vincx M, Herman PMJ, Ysebaert T, et al. (2008) Macrobenthic recovery from hypoxia in an estuarine tidal mudflat. *Marine ecology progress series* 372: 31–42.
26. Jeffrey SW, Mantoura RFC, Wright SW (1997) *Phytoplankton pigments in oceanography*. United Nations International, Paris
27. Clarke KR, Gorley RN (2006) *Primer v6: User manual/tutorial*. Primer-E, Plymouth Marine Laboratory, Plymouth, U.K.
28. Anderson MJ, Gorley RN, Clarke KR (2008) *Permanova+ for primer: guide to software and statistical methods*. Primer-e: Plymouth, UK.
29. Hiddink JG, Kock RP, Wolff WJ (2002) Active pelagic migrations of the bivalve *Macoma balthica* are dangerous. *Marine Biology* 140: 1149–1156.
30. Van Colen C, Lenoir J, De Backer A, Vanelslander B, Vincx M, et al. (2009) Settlement of *Macoma balthica* larvae in response to benthic diatom films. *Marine Biology* 156: 2161–2171.
31. Van Damme S, Struyf E, Maris T, Ysebaert T, Dehairs F, et al. (1995) Spatial and temporal patterns of water quality along the estuarine salinity gradient of the Scheldt estuary (Belgium and the Netherlands): results of an integrated monitoring approach. *Hydrobiologia* 540: 26–45.
32. Chen MS, Wartel S, Van Eck B, Van Maldegem D (2005) Suspended matter in the Scheldt estuary. *Hydrobiologia* 540: 79–104.
33. Van Colen C, Montserrat F, Vincx M, Herman PMJ, Ysebaert T, et al. (2010) Macrobenthos recruitment success in a tidal flat: feeding trait dependent effects of disturbance history. *Journal of Experimental Marine Biology and Ecology* 385: 79–84.
34. Menge BA, Sutherland JP (1987) Community Regulation - Variation in Disturbance, Competition, and Predation in Relation to Environmental-Stress and Recruitment. *American Naturalist* 130: 730–757.
35. Bertness MD, Callaway R (1994) Positive Interactions in Communities. *Trends in Ecology & Evolution* 9: 191–193.
36. Commito JA, Thrush SF, Pridmore RD, Hewitt JE, Cummings VJ (1995) Dispersal dynamics in a wind-driven benthic system. *Limnology and Oceanography* 40: 1513–1518.
37. Le Hir P, Roberts W, Cazaillet O, Christie M, Basoullet P, et al. (2000) Characterization of intertidal flat hydrodynamics. *Continental Shelf Research* 20: 1433–1459.
38. Grabowski RC, Droppo IG, Wharton G (2011) Erodibility of cohesive sediment: The importance of sediment properties. *Earth-Science Reviews* 105: 101–120.
39. Flach EC (1996) The influence of the cockle, *Cerastoderma edule*, on the macrozoobenthic community of tidal flats in the Wadden Sea. *Marine Ecology-Pubblicazioni Della Stazione Zoologica Di Napoli I* 17: 87–98.
40. Cesar CP, Frid CLJ (2009) Effects of experimental small-scale cockle (*Cerastoderma edule* L.) fishing on ecosystem function. *Marine Ecology-an Evolutionary Perspective* 30: 123–137.
41. Wijnhoven S, Escaravage V, Herman PMJ, Smaal A, Hummel H (2011) Short and mid-long term effects of cockle-dredging on non-target macrobenthic species: a before-after-control impact experiment on a tidal mudflat in the Oosterschelde (The Netherlands). *Marine Ecology* 32: 1–13.
42. Hewitt JE, Thrush SF, Dayton PK, Bonsdorf E (2007) The effect of spatial and temporal heterogeneity on the design and analysis of empirical studies of scale-dependent systems. *The American Naturalist* 169: 398–408.